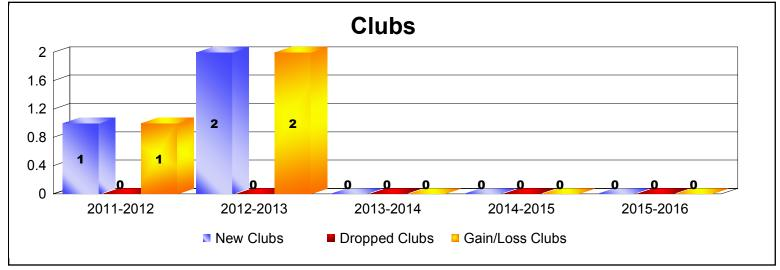
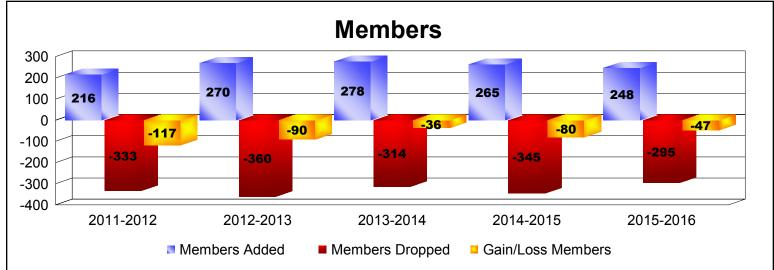
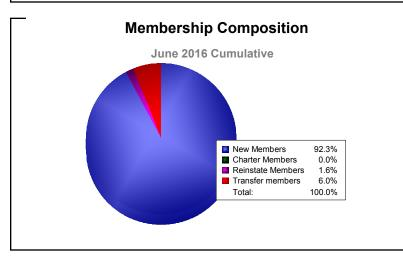
District 108 A

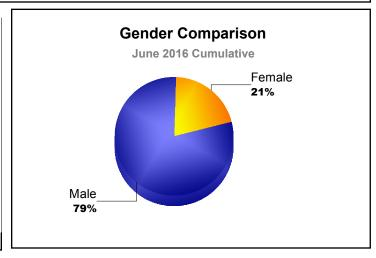
As of June 2016 Cumulative

Year	New Clubs	Dropped Clubs	Gain/ Loss Clubs	New Members	Charter Members	Reinstate Members	Transfer Members	Total Member Added	Total Members Dropped	Gain/ Loss Members
2011-2012	1	0	1	175	21	10	10	216	-333	-117
2012-2013	2	0	2	211	43	7	9	270	-360	-90
2013-2014	0	0	0	261	4	6	7	278	-314	-36
2014-2015	0	0	0	249	0	7	9	265	-345	-80
2015-2016	0	0	0	229	0	4	15	248	-295	-47
Average	1	0	1	225	14	7	10	255	-329	-74









MBR0065 Page 1 of 1 9/15/2016 10:42:37AM